I TECHNICAL SPECIFICATIONS



DOT 100x17 P SUPERFAST

DOT 100x25 P SUPERFAST

■ PORTABLE · DOT PEEN MARKING

 Portable dot peen marking unit with maximum speed, especially designed to mark pieces in any area and position.



ADVANTAGES

- Maximum marking speed, for all kinds of materials and hardnesses up to 62HRC.
- Its easy-to-disassemble protective system reduces maintenance times.
- Maximum reliability, uninterrupted productions and reduced maintenance costs.
- Highly robust and long-lasting, thanks to the high quality of its components.

- Circular connector to facilitate assembly and disassembly.
- COUTH brand is backlit with two-colour LED, providing visual identification of the marking machine's status.
- Possibility of purchasing window kit to increase the machine's support on the piece, guaranteeing higher marking quality (Code 2276550).

CHARACTERISTICS

- 100 by 17 mm marking area.
- 100 by 25 mm marking area.
- Speed up to 16 characters/second.
- Hardness of materials to mark up to 62HRC.
- 6-bar air pressure.
- Different head types, depending on marking needs: pneumatic (N7SB, N14SB, N20SB) and electric (S2, S6).
- Protection system that is easy to assemble and disassemble .
- 5-metre robotics wire

Other lengths: 10 and 15 metres.

- •Marking alphanumeric codes, logotypes, DATAMATRIX™, QR codes, etc.
- Built-in support; point or window option, depending on the piece to mark.
- Connection with COUTHsmartbox control for integration into production lines (see technical specifications for more information).
- PC edition programme:

COUTHvector, logotype creation.

COUTHedit, marking file creation.

COUTHmonitor, machine status monitoring.

 COUTHlink. Library to facilitate connectivity between COUTHsmartbox and the production line PLC.

I TECHNICAL SPECIFICATIONS

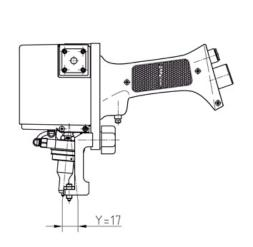


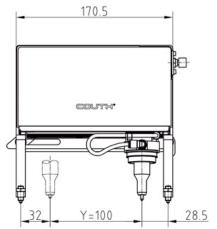
DOT 100x17 P SUPERFAST

PORTABLE · DOT PEEN MARKING

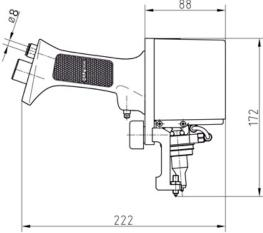
DIMENSIONS

DOT 100X17 P

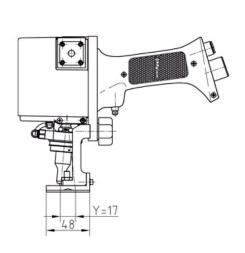


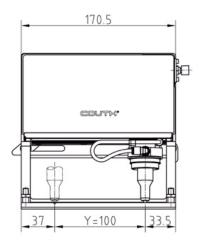


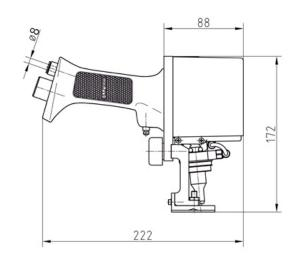




DOT 100X17 P WITH WINDOW KIT (CODE 2276550)







I TECHNICAL SPECIFICATIONS

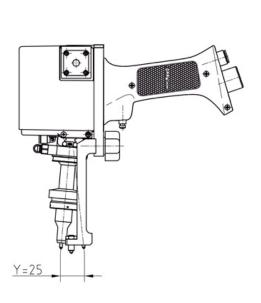


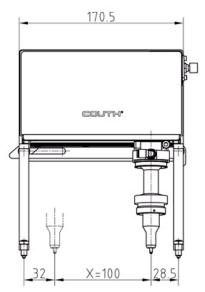
DOT 100x25 P SUPERFAST

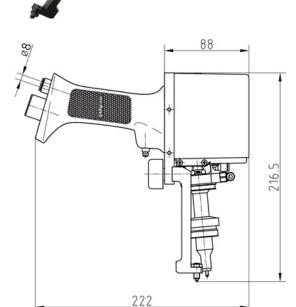
PORTABLE · DOT PEEN MARKING

DIMENSIONS

DOT 100X25 P







DOT 100X25 P WITH WINDOW KIT (CODE 2276550)

